

ALEO

Features

- · Brass construction
- Optimized sprayface and large nozzles with Katalyst, Air-induction for improved water coverage
- · Leak-free ceramic disc valve with lifetime warranty
- · Durable KOHLER finishes resist corrosion and tarnishing
- · Adjustable inlet fittings with 15mm tolerance
- · Includes 8" ultra thin round Katalyst Air Rainhead
- Includes 110 mm Renew Organic 3-function handshower

Codes/Standards Applicable

Specified model meets or exceeds the following:

• GB 18145-2014 • EN 817-2008

Installation Notes

· Install this product according to the installation guide.

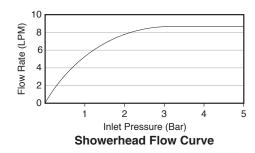
DUAL SHOWER COLUMN-DIRECT CONNECTION 97826T-4

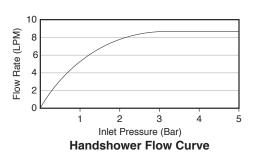


Specified Model

Model	Description	Color/Finished
97826T-4	Aleo Dual Shower Column -Angular	Polished Chrome (CP)

For a full range of color finishes in your market please contact your local Kohler representative.



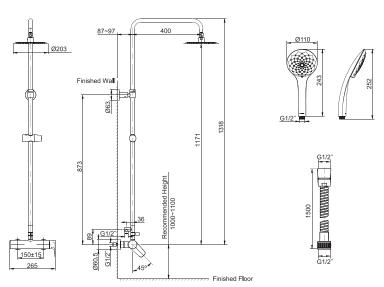


Note: 1. Flow rates are approximate. (1 gallon = 3.785 liters, 1 bar = 14.5 psi)

2. Flow rates shown with supplied flow regulators installed.

Dimensions are approximate.

Unit: mm



Product Diagram