

COMPOSED

Features

- · Brass construction
- · Durable KOHLER finishes resist corrosion and tarnishing
- · Directionally adjustable, laminar-flow aerator
- Spout reach 127 mm
- Adjustable inlet fittings with 15mm tolerance
- · Precise thermostatic control for added safety
- · Includes Rain Duet push button, 3 function handshower

Codes/Standards Applicable

- GB 18145-2014
- TIS 2066-2552
- GB/T 23447-2009 · QB 2806-2006
- EN 1111-1998

Installation Notes

Install this product according to the installation guide.

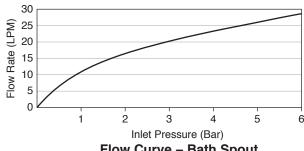
EXPOSED THERMOSTATIC FAUCET K-73110T **ALSO K-73164T**



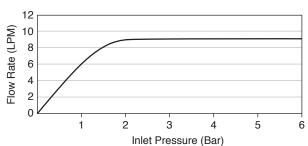
Specified Model

Model	Description	Color/Finished		
K-73110T-7	Composed Exposed Bath Shower Thermostatic Faucet	☐ Polished Chrome (CP)	☐French Gold (AF)	☐ Titanium (TT)
K-73164T-7	Composed Exposed Shower Only Thermostatic Faucet	☐ Polished Chrome (CP)	☐French Gold (AF)	☐ Titanium (TT)

For a full range of color finishes in your market please contact your local Kohler representative.



Flow Curve - Bath Spout

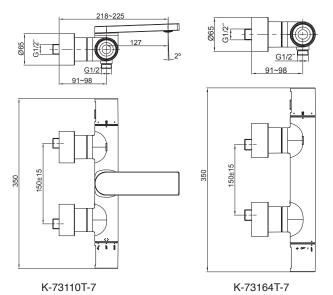


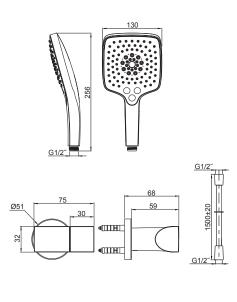
Flow Curve - Handshower

Note: Flow rates are approximate. (1 gallon = 3.785 liters, 1 bar = 14.5 psi)

Dimensions are approximate.

Unit: mm





Product Diagram